

TiePie Engineering from Scientech



Speed up your innovation with a USB oscilloscope

This powerful USB 3.0 super speed oscilloscope combines fast sampling up to 1 GSa/s with high resolutions of 12, 14 and 16 bit and a large memory of 64 Mpoints on all four channels. The oscilloscope supports continuous streaming measurements up to 200 MSa/s and can be synchronized with other oscilloscopes using the CMI interface to form a multi channel combined instrument with synchronized time base. The CMI interface is available by default on the Handyscope HS6. Optionally, the Handyscope HS6 can be delivered with SureConnect connection test and resistance measurement on each channel.

SureConnect

While measuring, the revolutionary SureConnect connection test feature of the Handyscope HS6 DIFF checks in real time whether your test probe or clip actually makes electrical contact with your test subject.





EMI pre compliance testing

The powerful capabilities of the Handyscope HS6 - 1000XMES EMI analyzer give the user the possibility to quickly perform a good EMI compliance test. With this cost effective test, time and money are saved by avoiding extra visits to expensive EMC testing facilities. The supplied EMI probe set TP-EMI-HS6 contains three magnetic field (H field) probes and one electric field (E field) probe. The tripod ensures that the probes can be positioned properly at the object under test.

Multi oscilloscope synchronisation

The Handyscope HS6 is equipped with a sophisticated CMI synchronization bus, allowing to connect multiple Handyscope HS6s to each other by means of TP-C50H Coupling cable CMIs, to use them as a combined oscilloscope. All Handyscopes will measure at the same sample frequency (0 ppm deviation!). Apart from a synchronization bus, the CMI also contains a trigger bus and a detection bus. The maximum number of Handyscopes is only limited by the number available USB ports.

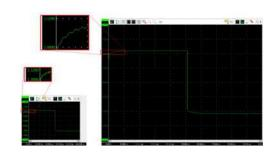






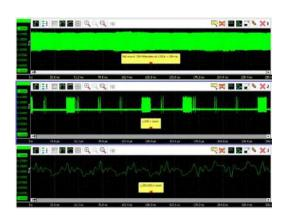
High accuracy

The Handyscope HS6 measures with high resolutions of 14 and 16 bit. A signal measured with the Handyscope HS6 therefore has 256 times more resolution than most standalone oscilloscopes, which usually have a low resolution of 8 or 9 bit. The high resolution of the Handyscope HS6 precision oscilloscope allows for measuring signals with more accuracy, because the quantization error is much lower.



Large memory

When measuring at high sample rates, a long record length/large memory is necessary to be able to record a complete signal in the acquisition buffer. Where most oscilloscopes have 2.5 kpoints or 100 kpoints memory, the Handyscope HS6 has up to 256 Mpoints memory per channel, depending on the selected resolution and the number of active channels. When measuring at 14 bit resolution and all four channels, the available memory is 32 Mpoints per channel. This gives the



user 300 to 100000 times more memory. An advantage of a large memory is that once-only fast phenomena can be captured accurately or complete serial communication signal blocks can be measured all at once. For example complete serial communications, like CAN bus signals, can be measured all in one record to be reviewed and analyzed afterwards.

Bandwidth limit

It seems reasonable to assume that more bandwidth is better, but a wider bandwidth gives more noise. To reduce your noise you can switch on a bandwidth limiter for each channel of the Handyscope HS6.

Range: A off	Probe:
Range: 150 M	IHz 🌓 Probe: 🕞
Range: 100 M	IHz Probe:
Range:	tz 🌓 Probe: ⊳

Software features

Versatile multi channel oscilloscope software

The Handyscope HS6 is delivered with the versatile multi channel oscilloscope software, which transforms the Handyscope HS6 into an oscilloscope, spectrum analyzer, data logger, multimeter and protocol analyzer.

Some of the powerful features of the multi channel oscilloscope software are indicated below, for a full description of the multi channel oscilloscope software, refer to the multi channel oscilloscope software pages.

Quick Setup

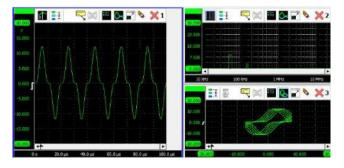
To simplify setting up the measurements, the multi channel oscilloscope software contains a large number of Quick Setups, for almost any application. A Quick Setup contains the basic settings for a specific measurement as well as additional information regarding the selected Quick Setup, like e.g. how your Handyscope and/or accessories need to be connected. Quick Setups can also contain reference signals. After loading the Quick Setup, that specific measurement can be performed and if needed, small adjustments to the setup can be made.

The Quick Setups are carefully organized in a tree structure, ordered by application. Just a few mouse clicks allow to perform a complex measurement.



Flexible signal displays

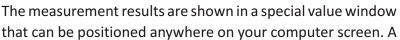
The multi channel oscilloscope software scope, spectrum analyzer and datalogger offer an ultimately flexible way to display all aspects of the measured signals. They can have one or more graphs, each displaying one or more signals, where each graph can display different parts of a signal. Graphs can display the signal(s) of your Handyscope in Yt mode, in XY mode or as frequency spectrum, with or without interpolation. Colors of all items in a graph can be set to any required value. Graph dimensions can be adjusted to any required size, graphs can be located in one single window or in separate windows, which can be located anywhere on the desktop.



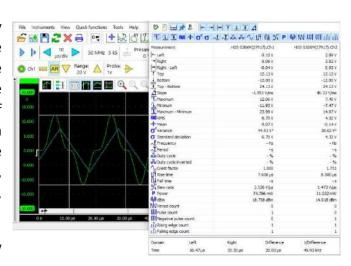


Many automatic measurements

The multi channel oscilloscope software features many automatic measurements, that can be performed on the measured signals of your Handyscope or on a selection of the measured signals. Using the automatic measurements in the oscilloscope, any detail of your signal is revealed. Two sets of cursors, both horizontal and vertical, can be used to indicate a part of the signal that needs to be examined thoroughly. The automatic measurements include e.g.: Mininum, Maximum, Top-Bottom, RMS, Mean, Variance, Standard deviation, Frequency.

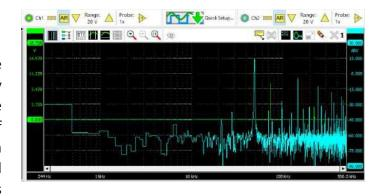


convenient toolbar allows you to enable or disable a measurement with a single click. The measurement results can be copied to the clipboard e.g. to use them in reports. When printing the graphs, the cursors and measurements results are also included.



High detail spectrum analyzer

The high detail multi channel oscilloscope software spectrum analyzer takes full benefit of the deep memory of the high resolution USB Handyscopes. Not only gives the deep memory an incredible low resolution bandwidth of just 7.45 Hz at a frequency span of 500 MHz, it also gives a vertical dynamic range of 140 dB. The fast and powerful FFT routines with many user selectable window functions

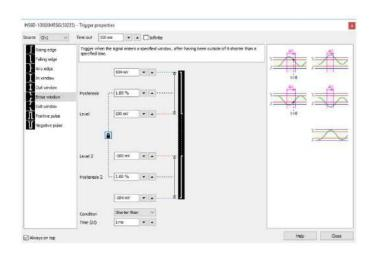


allow you to see the smallest frequency components in your signals.

The multi display option of the multi channel oscilloscope software spectrum analyzer allows viewing multiple parts of the spectrum at the same time, giving a better understanding of the signals that are analyzed.

Advanced triggers

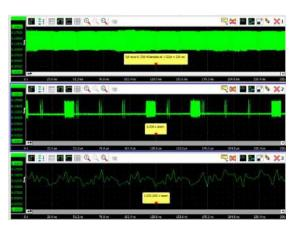
To control the advanced trigger capabilities of your Handyscope, the multi channel oscilloscope software provides for a convenient trigger properties dialog. It allows to view and set all properties of the trigger, like e.g. trigger source, trigger type, all levels and hystereses and optional time conditions. Additionally, it gives an explanation on the selected trigger type and examples that do cause a trigger (left column) and do not cause a trigger (right column).



Unlimited zoom

When measuring at high sample rates, a long record length is a must, otherwise the acquisition buffer is full before the signal is measured. Therefore, our Handyscopes can have up to 256 MSamples record length per channel.

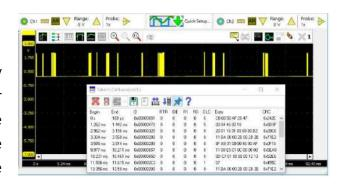
To view all that data conveniently and yet being able to see all details of the signals, the multi channel oscilloscope software scope, spectrum analyzer and data logger support sophisticated signal drawing routines with unlimited zooming capabilities. The full signal can be shown on any display size, without loss of information. Yet, you can zoom in to



any required level, to see the finest details in the signals. Zooming factors of 1 million of even more are no problem, you can zoom in far beyond sample level.

Analyze fast serial communication protocols

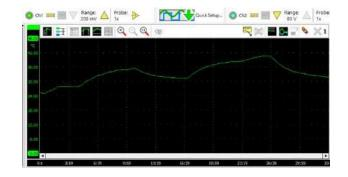
To analyze or debug your serial communications, simply measure the signal(s) transferring the protocol with your Handyscope and have them analyzed and decoded by one of the multi channel oscilloscope software protocol analyzers. The decoded information from the serial communications can be shown in tables, in graphs and in the multimeter.



A protocol analyzer is a useful tool when developing a hardware and/or software implementation of a communication bus. It can also be used when debugging device or bus failures.

24/7 Data logging

Measuring long term signal changes with your Handyscope is done with the multi channel oscilloscope software Data logger. The data logger logs your signal, continuously uninterrupted at high speed, 24 hour a day, 7 days a week. Results are immediately shown on the screen and all data can be stored to disk. A convenient toolbar lets you navigate through the stored files to find the important moments in the measurement.





Technical Specification

Acquisition system

Number of input channels : 4 analog

CH1, CH2, Ch3, CH4 : Female BNC

Type : Single ended input

Resolution : 8, 12, 14, 16 bit user selectable

DC Accuracy : 0.25 % (0.1 % typical) of full scale ± 1 LSB at 20°C to 25°C

Noise : $240 \mu Vrms$ (200 mV range, 12 bit, 50 MSa/s)

90 μVrms (200 mV range, 16 bit, 6.25 MSa/s)

Ranges (Full scale) : ±200mV ±2V ±20V

±400mV ±4V ±40V

±800mV ±8V ±80V

Coupling : AC/DC

Impedance : $1 M\Omega / 20 pF \pm 1\%$

Maximum voltage : 200 V (DC + AC peak < 10 kHz)

Maximum Common Mode voltage : 200 mV to 800 mV ranges : 2 V

Bandwidth : HS6-1000 HS6-500 HS6-200

-3dB at 75 % of full scale input : 250 MHz 250 MHz 250 MHz

Limit, selectable per channel (MHz) : Off 250 Off 250 Off 250

150 MHz 150 MHz 150MHz

100 MHz 100 MHz 100 MHz

50 MHz 50 MHz 50 MHz

AC coupling cut off frequency (-3dB) $\pm 1.5 \text{ Hz}$

SureConnect : Optionally available (option S)

Maximum voltage on connection : 200 V (DC + AC peak < 10 kHz)

Resistance measurement : Optionally available (option S)

Ranges (Full scale) : $100 \text{ k}\Omega$ $1 \text{ k}\Omega$ $10 \text{ k}\Omega$ $100 \text{ k}\Omega$ $1 \text{ M}\Omega$

 $200 \text{ k}\Omega$ $2 \text{ k}\Omega$ $20 \text{ k}\Omega$ $200 \text{ k}\Omega$ $2 \text{ M}\Omega$

500 kΩ 5 kΩ 50 kΩ 500 kΩ

Accuracy : 1 % of full scale

Response time (to 95%) : $< 10 \mu s$



Maximum sampling rate : HS6-1000 HS6-500 HS6-200

8 bit

measuring one channel : 1 GSa/s 500 MSa/s 200 MSa/s measuring two channels : 500 MSa/s 200 MSa/s 100 MSa/s

measuring three or four channels: 200 MSa/s 100 MSa/s 50 MSa/s

12 bit

measuring one channel : 500 MSa/s 200 MSa/s 100 MSa/s

measuring two channels : 200 MSa/s 100 MSa/s 50 MSa/s

measuring three or four channels: 100 MSa/s 50 MSa/s 20 MSa/s

14 bit : 100 MSa/s 50 MSa/s 20 MSa/s

16 bit : 6.25 MSa/s 3.125 MSa/s 1.25 MSa/s

Maximum streaming rate 1 : HS6-1000 HS6-500 HS6-200

8 bit

measuring one channel : 200 MSa/s² 100 MSa/s² 40 MSa/s

measuring two channels : 100 MSa/s³ 50 MSa/s³ 20 MSa/s

measuring three or four channels: 50 MSa/s⁴ 25 MSa/s⁴ 10 MSa/s

12 bit

measuring one channel : 100 MSa/s³ 50 MSa/s³ 20 MSa/s

measuring two channels : 50 MSa/s⁴ 25 MSa/s⁴ 10 MSa/s

measuring three or four channels: 25 MSa/s⁵ 12.5 MSa/s⁵ 5 MSa/s

14 bit

measuring one channel : 100 MSa/s³ 50 MSa/s³ 20 MSa/s

measuring two channels : 50 MSa/s⁴ 25 MSa/s⁴ 10 MSa/s

measuring three or four channels: 25 MSa/s⁵ 12.5 MSa/s⁵ 5 MSa/s

16 bit : 6.25 MSa/s⁶ 3.125 MSa/s 1.25 MSa/s

Sampling clock source

Internal TCXO

Accuracy ± 0.0001 %

Stability ± 1 ppm over 0°C to 55°C

Time base aging ±1 ppm/year

External LVDS, on CMI connectors

Input frequency 10 MHz ± 1 %

16.369 MHz ± 1 %



Memory : Standard model XM option

8 bit resolution

Measuring one channel : 1 Mpts per channel 256 Mpts per channel

Measuring two channels : 512 Kpts per channel 128 Mpts per channel

Measuring three or four channels: 256 Kpts per channel 64 Mpts per channel

12, 14, 16 bit resolution

Measuring one channel : 512 Kpts per channel 128 Mpts per channel

Measuring two channels : 256 Kpts per channel 64 Mpts per channel

Measuring three or four channels: 128 Kpts per channel 32 Mpts per channel

Trigger

System : Digital, 2 levels

Source : CH1, CH2, CH3, CH4, OR, digital external

Trigger modes : Rising edge, falling edge, any edge, inside window, outside

window, enter window, exit window, pulse width

Level adjustment : 0 to 100 % of full scale

Hysteresis adjustment : 0 to 100 % of full scale

Resolution : 0.006 % (14, 16 bits) / 0.025% (12 bits)

Pre trigger : 0 to selected record length, 1 sample resolution

Post trigger : 0 to selected record length, 1 sample resolution

Trigger hold-off : 0 to 63 MSamples, 1 sample resolution

Trigger delay : 0 to 8 GSamples, 1 sample resolution

Digital external trigger

Input : Extension connector pins 1 and 2

Range : 0 to 2.5 V (TTL)

Coupling : DC

Jitter : ≤ 1 sample

Multi-instrument synchronization

Maximum number of instruments : Limited by number of available USB ports

Synchronization accuracy : 0 ppm

CMI interface : 2x, CMI 1, CMI 2

Required coupling cable : TP-C50H Coupling cable CMI

Maximum coupling cable length : 50 cm



Probe calibration

Output : Extension connector pins 3 (signal) and 6 (ground)

Signal : Square wave

Level : $-1 \ V \ to \ 1 \ V$

Frequency : 1 kHz

Interface

Interface : USB 3.0 SuperSpeed (5 Gbit/s);

(USB 2.0 HighSpeed compatible)

Network support : Yes, via TPISS Instrument Sharing Server

Power Requirements

Power : From USB port or external input

Consumption : $5 V_{DC} 1200 \text{ mA max}$

External power : From second USB port or power adapter

Physical

Instrument

 Height
 : 25 mm (1 inch)

 Length
 : 170 mm (6.7 inch)

 Width
 : 140 mm (5.2 inch)

 Weight
 : 500 g (17.6 ounce)

 USB cord length
 : 1.8 m (70 inch)

I/O connectors

Channel 1, 2, 3, 4 : BNC

USB : Fixed cable with USB 3.0 type A connector, 1.8 m

Extension connector : D-sub 9 pins female
Power : 3.5 mm power socket

CMI I/O connectors : 2 x HDMI type C socket

System requirements

PC I/O connection : USB 2.0, USB 3.0 or USB 3.1 Operating system : Windows 10, 32 and 64 bits

Linux (via LibTiePie SDK)

Environment conditions

Operating

Ambient temperature : 20°C to 25°C (10°C to 40°C without specifications)

Relative humidity : 10 % to 90 %, non condensing

Storage

Ambient temperature : -20°C to 70°C

Relative humidity : 5 % to 95 %, non condensing



Certification and Compliances

CE mark compliance : Yes RoHS : Yes

Package contents

The Handyscope HS6 is delivered with:

Instrument : Handyscope HS6

Oscilloscope probes : 4 x Oscilloscope Probe 1:1-1:10 - HP-9250

Accessories : Handyscope / WiFiScope power supply,external power cable for

USB port, Probe compensation cable TP-DB9-BNC-30

Software : for Windows 10, via website

Drivers : for Windows 10, via website

Software Development Kit : for Windows 10 and Linux, via website

Manuals : instrument manual and software user's manuals color printed

and digital, via website





Related Products



Oscilloscope Probe 1:1-1:10-HP-9250



Oscilloscope Probe 1:100-HP-9258



Differential Probe SI-9002



Current clamp TP-CC80



Current clamp TP-CC600



Current clamp TP-CC400



Accelerometer TP-ACC20



TP-C50H Coupling cable CMI



Rubber Protector TP-RP-HS



Milliohm Meter TP-MM3000



Handyscope/WiFiScope Power supply