

Speed up your Innovation with a WiFi Oscilloscope

WiFiScope Connection possibilities

WiFi connected

Using a computer based oscilloscope was never easier than with the WiFiScope WS5: simply switch it on and start the software on the computer:

- no power cables required as it is battery powered and can operate hours on a fully charged battery
- no interface cables required as it uses WiFi to connect to the computer

CHI A CHI CAI

This allows you to to measure fully floating, fully isolated from your computer. The WiFiScope WS5 can be placed near any test subject that may be hard to reach, or on moving objects, where wired connections are not possible.

Because the WiFiScope WS5 is not connected to the computer, there is no risk of damaging the computer.

LAN connected

When measuring in remote locations where a wired network is available, the WiFiScope WS5 can also be used through its LAN port. Measurements can then be performed from any location via the network, without having the computer to be close to the test subject.

Using its 1 Gbit LAN connection, the WiFiScope WS5 can achieve higher streaming performance than via WiFi.

USB connected

When wireless measuring or LAN connected measuring is not required or not possible, the WiFiScope WS5 can also be connected via its USB3 port. This gives the benefit of even higher streaming performance. Additionally, when connected via USB, the WiFiScope WS5 can be combined with oscilloscopes via its CMI interface.











Hardware features

This powerful high speed WiFi oscilloscope combines fast sampling up to 500 MSa/s with high resolutions of 12, 14 and 16 bit, a large memory of 64 MSamples and an extremely accurate built-in 40 MHz 14 bit Constant Data Size (CDS) arbitrary waveform generator with 24 V peak to peak output, generating true form signals. The oscilloscope supports continuous streaming measurements up to 20 MSa/s and can be synchronized with other oscilloscopes using the CMI interface to form a multi channel combined instrument with synchronized time base. The CMI interface is available by default on the WiFiScope WS5. Ωptionally, the WiFiScope WS5 can be delivered with SureConnect connection test and resistance measurement on each channel.

The flexibility and quality that the WiFiScope WS5 offers is unparalleled by any other oscilloscope and function generator in its class.

Rugged industrial design

The WiFiScope WS5 features a rugged design. Its enclosure is fitted with rubber protectors at the front and the rear. These protect the WiFiScope WS5 against damage by mechanical shocks. The rubber helps absorbing shocks and protects the connectors at the front and the rear of the WiFiScope WS5, these fall within the protected zone.

Additionally, the rubber prevents your WiFiScope WS5 from sliding. The rubber protectors have special notches that simplify stacking instruments. Holes are included that allow to connect a strap to hang the instrument near the test subject.



SureConnect

The SureConnect connection test feature of the WiFiScope WS5 tells you immediately whether your test probe or clip actually makes electrical contact or not. No more doubt whether your probe doesn't make contact or there really is no signal.

Multi instrument synchronisation

The WiFiScope WS5 is equipped with a sophisticated CMI synchronization bus, allowing to connect multiple WiFiScope WS5s to each other by means of TP-C50H Coupling cable CMIs, to use them as a combined instrument. All instruments will measure at the same sample frequency (0 ppm deviation!). Apart from a synchronization bus, the CMI also contains a trigger bus and a detection bus. The maximum number of instruments is only limited by the number available USB ports.







High accuracy

V Scientech

The WiFiScope WS5 measures with high resolutions of 14 and 16 bit. A signal measured with the WiFiScope WS5 therefore has 256 times more resolution than most standalone oscilloscopes, which usually have a low resolution of 8 or 9 bit. The high resolution of the WiFiScope WS5 precision oscilloscope allows for measuring signals with more accuracy, because the quantization error is much lower.

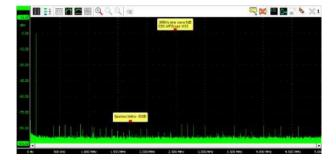
1.1200	
1.1200 0 0 0 0 0 0 0 0 0 0 0 0 0 0 0 0 0 0	

Large memory

When measuring at high sample rates, a long record length/large memory is necessary to be able to record a complete signal in the acquisition buffer. Where most oscilloscopes have 2.5 kSamples or 100 kSamples memory, the WiFiScope WS5 has 32 MSamples memory per channel. This gives the user 300 to 10000 times more memory. An advantage of a large memory is that once-only fast phenomena can be captured completely. For example complete serial communications, like CAN bus signals, can be measured all in one record to be reviewed and analyzed afterwards.

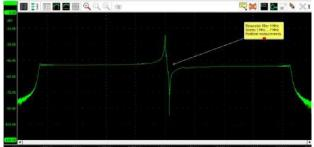
Low distortion Arbitrary Waveform Generator

The WiFiScope WS5 is the first High Resolution WiFi oscilloscope with built-in 30 MHz low distortion function generator. The builtin Arbitrary Waveform Generator uses CDS signal synthesis technology, developed by TiePie engineering, resulting in the best signal fidelity in its class, generating the true form of your signals. With spurious distortion as low as -85 dB at 100 kHz signal frequency, a very flat amplitude spectrum and a rise time of 8 ns, the low distortion function generator creates signals that approach perfection.

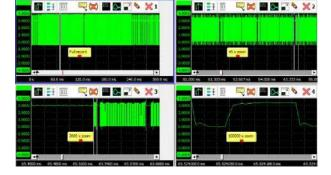


Oscilloscope and Generator synchronization

The High Resolution WiFi oscilloscope and the arbitrary waveform generator in the WiFiScope WS5 can be easily synchronized by setting the trigger source of the oscilloscope to one or more generator trigger events: start, stop and new period.



500 Ht 1,200 Ht 1,000 Ht 1,000 Ht 1,000 Ht 4,000 Ht 4,000 Ht 5,000 Ht 5,000 Ht 5,000 Ht 5,000 Ht 70



Software features

Versatile multi channel oscilloscope software

The WiFiScope WS5 is delivered with the versatile multi channel oscilloscope software, which transforms the WiFiScope WS5 into an oscilloscope, spectrum analyzer, data logger, multimeter and protocol analyzer.

Some of the powerful features of the multi channel oscilloscope software are indicated below, for a full description of the multi channel oscilloscope software pages.

Quick Setup

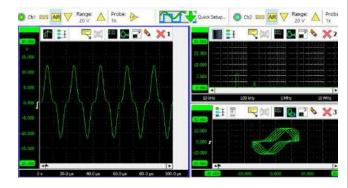
To simplify setting up the measurements, the multi channel oscilloscope software contains a large number of Quick Setups, for almost any application. A Quick Setup contains the basic settings for a specific measurement as well as additional information regarding the selected Quick Setup, like e.g. how your Handyscope and/or accessories need to be connected. Quick Setups can also contain reference signals. After loading the Quick Setup, that specific measurement can be performed and if needed, small adjustments to the setup can be made.

The Quick Setups are carefully organized in a tree structure, ordered by application. Just a few mouse clicks allow to perform a complex measurement.

Consideration Conside

Flexible signal displays

The multi channel oscilloscope software scope, spectrum analyzer and datalogger offer an ultimately flexible way to display all aspects of the measured signals. They can have one or more graphs, each displaying one or more signals, where each graph can display different parts of a signal. Graphs can display the signal(s) of your Handyscope in Yt mode, in XY mode or as frequency spectrum, with or without interpolation. Colors of all items in a graph can be set to any required value. Graph dimensions can be adjusted to any required size, graphs can be located in one single window or in separate windows, which can be located anywhere on the desktop.

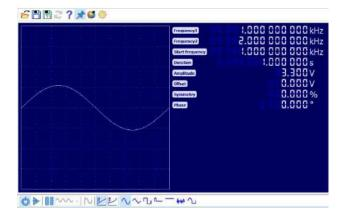


Comprehensive Arbitrary Waveform Generator

💔 Scientech

To generate your test signals, the multi channel oscilloscope software also includes a comprehensive Arbitrary Waveform Generator.

An arbitrary waveform generator is an instrument that can generate repetitive or single shot signals. The signals can have a predefined standard shape like a sine wave or a square wave as in a conventional function generator. However, the signals can also have an arbitrary shape, defined by the user. These signals can be created using the multi channel oscilloscope



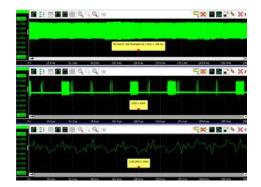
software or an external program or can be signals previously measured by the Handyscope and loaded in the generator.

The multi channel oscilloscope software generator can be fully synchronized with the multi channel oscilloscope software oscilloscope, using the dedicated generator trigger signals, allowing the scope to trigger on the start of the generated signal, on each new period or on the end of the generated signal.

Unlimited zoom

When measuring at high sample rates, a long record length is a must, otherwise the acquisition buffer is full before the signal is measured. Therefore, our Handyscopes can have up to 256 MSamples record length per channel.

To view all that data conveniently and yet being able to see all details of the signals, the multi channel oscilloscope software scope, spectrum analyzer and data logger support sophisticated signal drawing routines with unlimited zooming capabilities. The full signal can be shown on any display size, without loss of information. Yet, you can zoom in to any required level, to see the finest details in the signals. Zooming factors of 1 million of even more are no problem, you can zoom in far beyond sample level.



High detail spectrum analyzer

The high detail multi channel oscilloscope software spectrum analyzer takes full benefit of the deep memory of the high resolution USB Handyscopes. Not only gives the deep memory an incredible low resolution bandwidth of just 7.45 Hz at a frequency span of 500 MHz, it also gives a vertical dynamic range of 140 dB. The fast and powerful FFT routines with many user selectable window functions allow you to see the smallest frequency components in your signals.



The multi display option of the multi channel oscilloscope software spectrum analyzer allows viewing multiple parts of the spectrum at the same time, giving a better understanding of the signals that are analyzed.

Technical Specification

💖 Scientech

	isition system					
Number of input channels		:	2 analog			
CH1, CH2		:	BNC			
	Туре	:	Single ended			
	Resolution	:		it user selectab		
	DC Accuracy	:		typical) of full s		
	Ranges (Full scale)	:	±200mV	±400m	±800mV	
			±2V	±4V	±8V	
			±20V	±40V	±80V	
	Coupling	:	AC/DC			
	Impedance	:	1MΩ / 25 pF ±			
	Maximum voltage	:		Cpeak , 10 kHz)		
	Maximum voltage 1:10 probe	:		Cpeak , 10 kHz)		
	Bandwidth (-3dB)	:	at 75% of full s	scale input		
	Ch1	:	250 MHz			
	Ch2	:	100 MHz			
	AC coupling cut off frequency (-3dB)		±1.5 Hz		,	
	SureConnect	:		ilable (option S		
	Maximum voltage on connection			C peak < 10 kHz	-	
	Resistance measurement	:		ilable (option S		
	Ranges (Full scale)	:	100 kΩ	200 kΩ	500 kΩ	
			1 kΩ	2 kΩ	5 kΩ	
			10 kΩ	20 kΩ	50 kΩ	
			100 kΩ	200 kΩ	500 kΩ	
			1 MΩ	2 mΩ		
	Accuracy	:	1 % of full scal	e		
	Response time (to 95%)	:	< 10 µs			
Maxin	num sampling rate	:	WS5-540	WS5-530	WS5-220	
	8/12 bit, measuring one channel	:	500 MSa/s	500 MSa/s	200 MSa/s	
	8/12 bit, measuring two channels	:	200 MSa/s	200 MSa/s	100 MSa/s	
	14 bit	:	100 MSa/s	100 MSa/s	50 MSa/s	
	16 bit	:	6.25 MSa/s	6.25 MSa/s	3.125 MSa/s	
Maxin	num streaming rate 1 2	:	WS5-540	WS5-530	WS5-220	
	8 bit, measuring one channel	:	40 MSa/s	40 MSa/s	20 MSa/s	
	8 bit, measuring two channels	:	20 MSa/s	20 MSa/s	10 MSa/s	
	12/14 bit, measuring one channel	:	20 MSa/s	20 MSa/s	10 MSa/s	
	12/14 bit, measuring two channels	:	10 MSa/s	10 MSa/s	5 MSa/s	
	16 bit	:	6.25 MSa/s	6.25 MSa/s	3.125 MSa/s	

1. Ωn some computers, the highest streaming rates may not be available, due to computer restrictions.

2. When connected through WiFi, the maximum streaming rate is limited, and depends on the quality of the WiFi network.

♦ Scientech

Memory	:	Standard model	XM option			
Measuring one channel	:	256 KSamples per channel	64 MSamples per channel			
Measuring two channels	:	128 KSamples per channel	32 MSamples per channel			
Sampling clock source						
Internal	:	ΤΟΧΩ				
Accuracy	:	± 0.0001 %				
Stability	:	± 1 ppm over 0°C to 55°C				
Time base aging	:	±1 ppm/year				
External	:	LVDS, on auxiliary connectors				
Input frequency	:	10 MHz ± 1 %				
		16.369 MHz ± 1 %				
Trigger						
System	:	Digital, 2 levels				
Source	:	CH1, CH2, ΩR , digital external, generator start, generator nev period, generator stop				
Trigger modes	:	Rising edge, falling edge, any edge, inside window, outside window, enter window, exit window, pulse width				
Level adjustment	:	0 to 100 % of full scale				
Hysteresis adjustment	:	0 to 100 % of full scale				
Resolution	:	0.006 % (14, 16 bits) / 0.025% (12 bits)				
Pre trigger	:	0 to selected record length, 1 sample resolution				
Post trigger	:	0 to selected record length, 1 sample resolution				
Trigger hold-off	:	0 to 63 MSamples, 1 sample resolution				
Trigger delay	:	0 to 16 GSamples, 1 sample r	resolution			
Segmented trigger	:	Available on models with ext available via LibTiePie SDK	ended memory option XM,			
Maximum number of segments	:	1024				
Minimum segment length	:	1 sample				
Maximum segment length	:	32 M / number of segments				
		64 M / number of segments	measuring one channel			
Trigger rearm time	:	Sample frequency dependen frequency	t, < 700 ns on highest sample			
Digital external trigger						
Input	:	Extension connector pins 1, 2	2 and 3			
Range	:	0 to 2.5 V (TTL)				
Coupling	:	DC				
Jitter	:	Depending on source and sa	mple frequency			
Source = channel	:	\leq 1 sample				
Source = external or generator		,				
Sample frequency = 500 MS	a/s	: \leq 8 samples				
Sample frequency < 500 MS		•				
Sample frequency \leq 100 MS		•				
	.,-	-				

Arbitrary Waveform Generator (independent from acquisition system)

✤ Scientech

Waveforms				
Standard	:	Sine, square, triangle	, pulse, noise, DC	
Signal characteristics				
Sine	:	WS5-540	WS5-530	WS5-220
Frequency range	:	$1\mu\text{Hz}$ to 40 MHZ	$1\mu\text{Hz}$ to 30 MHZ	$1\mu\text{Hz}$ to 20 MHz
Amplitude flatness	:	Relative to 1 kHz		
< 100 kHz	:	±0.1 dB		
< 5 MHZ	:	±0.15 dB		
< 20 MHZ	:	±0.3 dB (Amplitude ≤	<pre>11 V (22 Vpp))</pre>	
< 30 MHZ	:	±0.4 dB (Amplitude ≤	🤇 9 V (18 Vpp))	
< 40 MHZ	:	±1 dB (Amplitude \leq 7	′.5 V (15 Vpp))	
Spurious (non harmonic)				
< 100 kHz	:	-75 dBc		
100 kHz to 1 MHZ	:	-70 dBc		
1 MHz to 10 MHZ	:	-60 dBc		
10 MHz to 15 MHZ	:	-55 dBc		
15 MHz to 20 MHZ	:	-45 dBc		
20 MHz to 30 MHZ	:	-35 dBc		
30 MHz to 40 MHZ	:	-30 dBc		
Square	:	WS5-540	WS5-530	WS5-220
Frequency range	:	$1\mu\text{Hz}$ to 30 MHz	$1\mu\text{Hz}$ to 30 MHz	$1\mu\text{Hz}$ to 20 MHz
Rise/fall time	:	< 8 ns		
Ωvershoot	:	< 1 %		
Variable duty cycle	:	0.01 % to 99.99 %		
Asymmetry	:	0 % of period + 5 ns (@ 50 % Duty cycle)	
Jitter (RMS)	:	< 50 ps		
Triangle	:	WS5-540	WS5-530	WS5-220
Frequency range	:	$1\mu\text{Hz}$ to 30 Mhz1	$1\mu\text{Hz}$ to 30 MHz	$1\mu\text{Hz}$ to 20 MHz
Nonlinearity (of peak output)	:	< 0.01 %		
Symmetry	:	0 % - 100 %, 0.1 % ste	eps	
Pulse				
Period	:	100 ns to 1000 s		
Pulse width	:	15 ns to 1000 s		
Variable edge time	:	8 ns to 1 s		
Ωvershoot	:	< 1 %		
Jitter (rms)	:	< 50 ps		

💖 Scientech

WiFiScope WS5

Noise				
Bandwidth (typical)	:	30 MHz		
Arbitrary	:	WS5-540	WS5-530	WS5-220
Frequency range	:	0.4 nHz to 30 MHZ	0.4 nHz to 30 MHz	0.4 nHz to 20 MHz
Maximum sample rate	:	240 MSa/s	240 MSa/s	200 MSa/s
Length				
Standard model	:	1 to 256 KiSamples		
XM option	:	1 to 64 MiSamples		
Rise/Fall time	:	< 8 ns		
Nonlinearity (of peak output)	:	< 0.01 %		
Settling time	:	< 8 ns to 10 % final va	alue	
Jitter (RMS)	:	< 50 ps		
Common characteristics				
Number of output channels	:	1 analog, BNC		
DAC resolution	:	14 bit		
Ωutput range	:	At open circuit		
frequency \leq 10 MHz	:	-12 to +12 V (24 Vpp)		
frequency \leq 20 MHz	:	-11 to +11 V (22 Vpp)		
frequency \leq 30 MHz	:	-9 to +9 V (18 Vpp)		
frequency \leq 40 MHz	:	-7.5 to +7.5 V (15 Vpp	o)	
Amplitude				
Ranges (at open circuit)	:	0.12 V (0.24 Vpp)		
	:	1.2 V (2.4 Vpp)		
	:	12 V (24 Vpp)		
Resolution	:	12 bit		
Accuracy	:	0.4 % of range		
DC offset				
Range	:	-12 to +12 V at open	circuit	
Resolution	:	12 bit		
Accuracy	:	0.4 % of range		
Noise level				
0.12 V range	:	900 μVRMS		
1.2 V range	:	1.3 mVRMS		
12 V range	:	1.5 mVRMS		
CouplingDC				
Impedance	:	50 Ω		
Ω verload protection	:	Ωutput turns off auto Instrument will toler	omatically when over ate a short circuit to	

Burst						
	Waveforms	:	Sine, square, triangle, noise, arbitrary			
	Count	:	1 to 65535			
	Trigger	:	Software, external			
Sweep		:	Available on models with extended memory option XM			
	Waveforms	:	Sine, square, triangle			
	Туре	:	Linear, logarith	nmic		
	Direction	:	Up, down			
	Trigger	:	Software, external			
System characteristics						
	System	:	: Constant Data Size			
	Memory					
	Standard model	:	256 KiSamples	5		
	Ωption XM	:	64 MiSamples			
	Ωperating modes	:	Continuous, tr	iggered, gated		
	Maximum sample rate	:	WS5-540	WS5-530	WS5-220	
			240 MSa/s	240 MSa/s	200 MSa/s	
	Sampling source	:	Internal TCXΩ			
	Accuracy	: ±0.0001 %				
	Stability	:	±1 ppm over 0)°C to +55°C		
	Time base aging	:	±1 ppm/year			

Multi-instrument synchronization

💖 Scientech

Combining instruments is only available when all instruments are connected via USB. When instruments are connected via LAN or WiFi, combining is not available.

luto ufo co		
Maximum coupling cable length	:	50 cm
Required coupling cable	:	TP-C50H Coupling cable CMI
CMI interface	:	2x, CMI 1, CMI 2
Synchronization accuracy	:	0 ppm
Maximum number of instruments	:	Limited by number of available USB ports

Interface

Interface	
USB	: USB 2.0 High Speed (480 Mbit/s);
	(USB 1.1 Full Speed (12 Mbit/s) and USB 3.0 compatible)
Network	: 1 Gbps
WiFi	: 802.11

💔 Scientech

WiFiScope WS5

Power Requirements

Power
Consumption

External power

- Internal battery
 - Capacity

I

Instrument

:	From USB, ext	ernal input or	built-in battery

- : 12 VDC 2 A max
- : From power adapter
- : Li-ion
- 7000 mAh, 3.7 V •

Height	:	44 mm (1,7 inch)
Length	:	187 mm (7.4 inch)
Width	:	215 mm (8.5 inch)
Weight	:	751 g (26.5 ounce
USB cord length	:	1.5 m (59 inch)

I/O connectors

Channel 1, 2	:	BNC
AWG	:	BNC
USB	:	USB 3 type B Super Speed socket
LAN	:	RJ45 socket
Extension connector	:	D-sub 9 pins female
Power	:	3.5 mm power socket
CMI connectors	:	2 x HDMI type C socket

System requirements

PC I/ Ω connection

Ωperating system

Environmental conditions

 Ω perating Ambient temperature

Relative humidity

Charging

Ambient temperature

Relative humidity Storage

Ambient temperature

Relative humidity

- e)

:	BNC
:	USB 3 type B Super Speed socket
:	RJ45 socket
:	D-sub 9 pins female
:	3.5 mm power socket
:	2 x HDMI type C socket
:	USB 1.1, USB 2.0 or newer
	RJ45
	WiFi
:	Windows 10, 32 and 64 bits
	Linux (via own developed software using the LibTiePie SDK)

: 15°C to 35°C within rated accuracy (10°C to 40°C without specifications)

- : 10 % to 90 %, non condensing
- 0°C to 35°C :
- 10 % to 90 %, non condensing :

: 0°C to 35°C

5 % to 95 %, non condensing :

Certification and Compliances

V Scientech

CE mark compliance	:	Yes
RoHS	:	Yes

Package contents

The WifiScope WS5 is delivered with:

Carry case

Instrument

Probe

Accessories

Software

Manuals

Software Development Kit

Drivers

- : Carry case BB452
- : WiFiScope WS5
- : 2x Ωscilloscope Probe 1:1-1:10 HP-9250
- : Handyscope / WiFiScope power supply USB3 cable, 1.5 m long network cable, 3 m long
- : for Windows 10, via website
- : for Windows 10, via website
- : for Windows 10 and Linux, via website
- : instrument manual and software user's manuals color printed and digital, via website



Scientech Technologies Pvt. Ltd. 94, Electronic Complex, Pardesipura, Indore-452010, India.

© +91-731-4211100, 🖂 info@scientech.bz, 🖉 www.ScientechWorld.com, Helpline : +91 9755591500