WiFiScope WS6 Diff

TiePie Engineering from Scientech

Speed up your Innovation with a WiFi Oscilloscope

WiFiScope Connection possibilities

WIFi connected

Using a computer based oscilloscope was never easier than with the WiFiScope WS6 DIFF: simply switch it on and start the software on the computer:

- no power cables required as it is battery powered and can operate hours on a fully charged battery
- no interface cables required as it uses WiFi to connect to the computer

This allows you to measure fully floating, fully isolated from your computer. The WiFiScope WS6 DIFF can be placed near any test subject that may be hard to reach, or on moving objects, where wired connections are not possible.

Because the WiFiScope WS6 DIFF is not connected to the computer, there is no risk of damaging the computer.

LAN connected

When measuring in remote locations where a wired network is available, the WiFiScope WS6 DIFF can also be used through its LAN port. Measurements can then be performed from any location via the network, without having the computer to be close to the test subject.


Using its 1 Gbit LAN connection, the WiFiScope WS6 DIFF can achieve higher streaming performance than via WiFi.

USB connected

When wireless measuring or LAN connected measuring is not required or not possible, the WiFiScope WS6 DIFF can also be connected via its USB3 port. This gives the benefit of even higher streaming performance. Additionally, when connected via USB, the WiFiScope WS6 DIFF can be combined with oscilloscopes via its CMI interface.











💔 Scientech

Hardware features

This powerful high speed WiFi oscilloscope combines fast sampling up to 1 GSa/s with high resolutions of 12, 14 and 16 bit and a large memory of 64 MSamples on all four channels. The oscilloscope supports continuous streaming measurements up to 200 MSa/s and can be synchronized with other oscilloscopes using the CMI interface to form a multi channel combined instrument with synchronized time base. The CMI interface is available by default on the WiFiScope WS6 DIFF. Optionally, the WiFiScope WS6 DIFF can be delivered with SureConnect connection test and resistance measurement on each channel. Also, the WiFiScope WS6 DIFF can be delivered with SafeGround option. With SafeGround you can switch the differential inputs of the WiFiScope WS6 DIFF into single ended inputs with ground protection. It allows to make measurements using standard attenuating probes and protects the scope when a short circuit to ground is created.

The flexibility and quality that the WiFiScope WS6 DIFF offers is unparalleled by any other oscilloscope in its class.

Rugged industrial design

The WiFiScope WS6 DIFF features a rugged design. Its enclosure is fitted with rubber protectors at the front and the rear. These protect the WiFiScope WS6 DIFF against damage by mechanical shocks. The rubber helps absorbing shocks and protects the connectors at the front and the rear of the WiFiScope WS6 DIFF, these fall within the protected zone.

Additionally, the rubber prevents your WiFiScope WS6 DIFF from sliding. The rubber protectors have special notches that simplify stacking instruments. Holes are included that allow to connect a strap to hang the instrument near the test subject.

SafeGround

SafeGround gives the possibility to use the oscilloscope inputs both as single ended and as differential. When SafeGround is active and you accidentally create a wrong connection that causes a short circuit, SafeGround will disconnect the ground of the input channel without damaging the oscilloscope or PC.

SureConnect

The SureConnect connection test feature of the WiFiScope WS6 DIFF tells you immediately whether your test probe or clip actually makes electrical contact or not. No more doubt whether your probe doesn't make contact or there really is no signal.

Bandwidth limit

It seems reasonable to assume that more bandwidth is better, but a wider bandwidth gives more noise. To reduce your noise you can switch on a bandwidth limiter for each channel of the WiFiScope WS6 DIFF.



Ch1

SafeGround





WiFiScope WS6 Diff

EMI pre compliance testing

V Scientech

The powerful capabilities of the WiFiScope WS6 DIFF - 1000XMESG EMI analyzer give the user the possibility to quickly perform a good EMI compliance test. With this cost effective test, time and money are saved by avoiding extra visits to expensive EMC testing facilities. The supplied EMI probe set TP-EMI-HS6 contains three magnetic field (H field) probes and one electric field (E field) probe. The tripod ensures that the probes can be positioned properly at the object under test.


Multi instrument synchronisation

The WiFiScope WS6 DIFF is equipped with a sophisticated CMI synchronization bus, allowing to connect multiple WiFiScope WS6 DIFFs to each other by means of TP-C50H Coupling cable CMIs, to use them as a combined instrument. All instruments will measure at the same sample frequency (0 ppm deviation!). Apart from a synchronization bus, the CMI also contains a trigger bus and a detection bus. The maximum number of instruments is only limited by the number available USB ports.



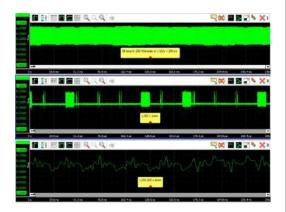
High accuracy

The WiFiScope WS6 DIFF measures with high resolutions of 14 and 16 bit. A signal measured with the WiFiScope WS6 DIFF therefore has 256 times more resolution than most standalone oscilloscopes, which usually have a low resolution of 8 or 9 bit. The high resolution of the WiFiScope WS6 DIFF precision oscilloscope allows for measuring signals with more accuracy, because the quantization error is much lower.



Large memory

When measuring at high sample rates, a long record length/large memory is necessary to be able to record a complete signal in the acquisition buffer. Where most oscilloscopes have 2.5 KSamples or 100 KSamples memory, the WiFiScope WS6 DIFF has up to 256 MSamples memory per channel, depending on the selected resolution and the number of active channels. When measuring at 14 bit resolution and all four channels, the available memory is 32 MSamples per channel. This gives the user 300 to 100000 times more memory. An advantage of a large memory is that once-only fast phenomena can be captured accurately or complete serial communication signal blocks can be measured all at once. For example complete serial communications, like CAN bus signals, can be measured all in one record to be reviewed and analyzed afterwards.



Software features

Versatile multi channel oscilloscope software

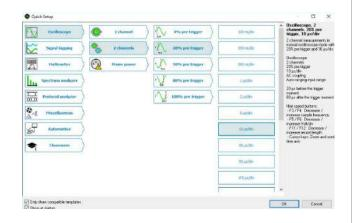
The WiFiScope WS6 DIFF is delivered with the versatile multi channel oscilloscope software, which transforms the WiFiScope WS6 DIFF into an oscilloscope, spectrum analyzer, data logger, multimeter and protocol analyzer.

Some of the powerful features of the multi channel oscilloscope software are indicated below, for a full description of the multi channel oscilloscope software pages.

Quick Setup

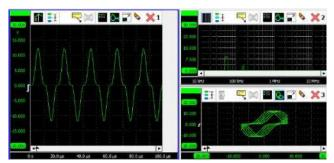
To simplify setting up the measurements, the multi channel oscilloscope software contains a large number of Quick Setups, for almost any application. A Quick Setup contains the basic settings for a specific measurement as well as additional information regarding the selected Quick Setup, like e.g. how your Handyscope and/or accessories need to be connected. Quick Setups can also contain reference signals. After loading the Quick Setup, that specific measurement can be performed and if needed, small adjustments to the setup can be made.

The Quick Setups are carefully organized in a tree structure, ordered by application. Just a few mouse clicks allow to perform a complex measurement.



Flexible signal displays

The multi channel oscilloscope software scope, spectrum analyzer and datalogger offer an ultimately flexible way to display all aspects of the measured signals. They can have one or more graphs, each displaying one or more signals, where each graph can display different parts of a signal. Graphs can display the signal(s) of your Handyscope in Yt mode, in XY mode or as frequency spectrum, with or without interpolation. Colors of all items in a graph can be set to any required value. Graph dimensions can be adjusted to any required size, graphs can be located in one single window or in separate windows, which can be located anywhere on the desktop.



Many automatic measurements

V Scientech

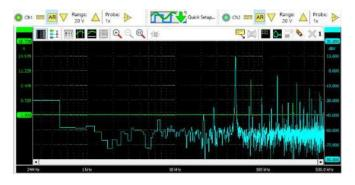
The multi channel oscilloscope software features many automatic measurements, that can be performed on the measured signals of your Handyscope or on a selection of the measured signals. Using the automatic measurements in the oscilloscope, any detail of your signal is revealed. Two sets of cursors, both horizontal and vertical, can be used to indicate a part of the signal that needs to be examined thoroughly. The automatic measurements include e.g.: Mininum, Maximum, Top-Bottom, RMS, Mean, Variance, Standard deviation, Frequency.

Taifie Multi Cherrisi	Value window of graph 1		
File Instruments View Quickfunctions Tools Help	한 🗂 🖬 🖈 🕹 🛏 🗕	HTIIA	
	TIIM+ o'o	J.J.A.A. IF IL Y. P	WIN HATTLED I
	Neasurement	HSS-530XM(27917).0h1	HS5-5301M(27917).Oh
10 10 50 MHz 5 ks	0 - Left	0.10 V	2.80
	-+ Faght	0.06 9	3.82
Cht == AR V Range: A Probe:	++ Fight-Left	-0.04 V	0.93
29 V 29 V 11	1 100	12-13 V	12,13
	A Bottom	-12.00 V	-12.00
💶 🖬 🔢 🥅 🖀 🔛 Q. Q. 9	I Top - Bottom	24.13 V	24.13
201000	At slope	-1.951 Virus	-45-33 V/m
	CMaximum	12.06 V	7,40
15.000	1. Mensure	-11.93 V	-7,87
	T Maximuti - Minimum	23,99 V	14.67
10,000	REAMS	6.70 V	4.32
	-t-Melan	0.07.9	-0.14
	G ³ variance	44.91.V3	18.62 V
5.000	Standard deviation	6.79 V	+.32
	A Presumcy	-Hz	+#
0.000	-I Period	-5	
	Ma Duty cycle	- 16	-1
-5000	Duty cycle inverted	- %	
V.	Crest factor	1.800	1.73
	LIT Rise time	7,600 µs	10.080 µ
-32.000	Î.‡≓al tese	-1	
	Yesew rate	2.526 xhm	1.473 V /u
	P Power	74.756 mW	31,032 mi
	€p dBm	18.738 dBin	14,918 dB
STATE OF THE OWNER OWNER OF THE OWNER OWNE	WPeriod count	0	
4+	Illipulse count	1	
0 u 10.00 µs 20.00 µs 30.00 µs	Ultriegative pulse counit	0	
	righting edge count	1	
	Lit Animg edge count	1	

The measurement results are shown in a special value window that can be positioned anywhere on your computer screen. A convenient toolbar allows you to enable or disable a measurement with a single click. The measurement results can be copied to the clipboard e.g. to use them in reports. When printing the graphs, the cursors and measurements results are also included.

High detail spectrum analyzer

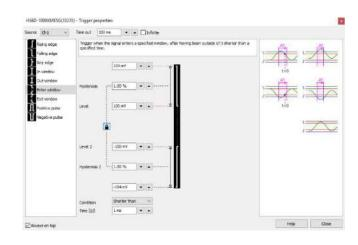
The high detail multi channel oscilloscope software spectrum analyzer takes full benefit of the deep memory of the high resolution USB Handyscopes. Not only gives the deep memory an incredible low resolution bandwidth of just 7.45 Hz at a frequency span of 500 MHz, it also gives a vertical dynamic range of 140 dB. The fast and powerful FFT routines with many user selectable window functions allow you to see the smallest frequency components in your signals.



The multi display option of the multi channel oscilloscope software spectrum analyzer allows viewing multiple parts of the spectrum at the same time, giving a better understanding of the signals that are analyzed.

Advanced triggers

To control the advanced trigger capabilities of your Handyscope, the multi channel oscilloscope software provides for a convenient trigger properties dialog. It allows to view and set all properties of the trigger, like e.g. trigger source, trigger type, all levels and hystereses and optional time conditions. Additionally, it gives an explanation on the selected trigger type and examples that do cause a trigger (left column) and do not cause a trigger (right column).



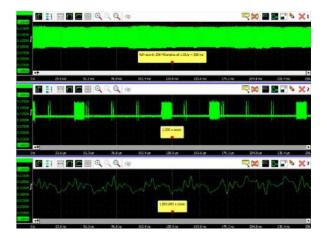
WiFiScope WS6 Diff

Unlimited zoom

V Scientech

When measuring at high sample rates, a long record length is a must, otherwise the acquisition buffer is full before the signal is measured. Therefore, our Handyscopes can have up to 256 MSamples record length per channel.

To view all that data conveniently and yet being able to see all details of the signals, the multi channel oscilloscope software scope, spectrum analyzer and data logger support sophisticated signal drawing routines with unlimited zooming capabilities. The full signal can be shown on any display size, without loss of



information. Yet, you can zoom in to any required level, to see the finest details in the signals. Zooming factors of 1 million of even more are no problem, you can zoom in far beyond sample level.

Analyze fast serial communication protocols

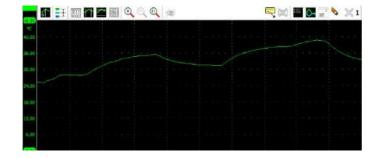
To analyze or debug your serial communications, simply measure the signal(s) transferring the protocol with your Handyscope and have them analyzed and decoded by one of the multi channel oscilloscope software protocol analyzers. The decoded information from the serial communications can be shown in tables, in graphs and in the multimeter.

A protocol analyzer is a useful tool when developing a hardware and/or software implementation of a communication bus. It can also be used when debugging device or bus failures.

3.000	E 💷 🖬 🖬	B	Q. Q	¢۲				6	31	2	= 🛃 📰 🌭 >	(1
V 1,750 0,500												
4.750			III Tablel	(CAN deco	deir1)						- 1	
-2.000			88	-				4	TEL	•	*?	
3.250			Begin	End	iD.	RTR	IDE	R1	RO	DLC	D ata	CRC
			0.0	109 µs	0x00000651	0	0	0	0	6	C0 03 50 AF 26 47	0/242E
-4.500			1.262 лис	1.442 ms	Dx00000470	0	0	0	0	5	00 04 46 00 10	0.509F
			2.952 ms	3.196 ma	0x00000320	0	0 0 0	0	0	8	20 01 16 01 00 00 00 82	0,2905
5,750			3.324 mi	3.558 me	Dx80000280	0	0	U	U	8	11 BA 00 00 28 00 28 28	0x71E2
			3,589 ms	3814 ms	9920000046	0		0	0	8	8F A9 31 00 00 46 90 AF	0x0F15
7.000			9.977 ms	10.211 me	0x00000657	0	0	0	U		11 00 ED 01 0C 00 00 00	0.5EA8
	5.24 ms 10.49	15.73	10.231 mm 11.506 mm	10.461 ms 11.635 me	0x0000065D 0x000002C3	0	0	1		8	00 C7 01 00 00 00 12 13 07	0.45265
	10-0	10.70	11.508.82	11.030.06	000000213	- M -	- M	- 1	- M		07	UK4COL

24/7 Data logging

Measuring long term signal changes with your Handyscope is done with the multi channel oscilloscope software Data logger. The data logger logs your signal, continuously uninterrupted at high speed, 24 hour a day, 7 days a week. Results are immediately shown on the screen and all data can be stored to disk. A convenient toolbar lets you navigate through the stored files to find the important moments in the measurement.



Technical Specification

♦ Scientech

Acquisition system							
Number of input channels	:	4 analog					
CH1, CH2, Ch3, CH4 :		Isolated Female BNC					
Туре	:	Differential input					
Resolution	:	8, 12, 14, 16 bit user selectable					
DC Accuracy	:	0.25 % (0.1 % typical) of full scale ± 1 LSB at 20°C to 25°C					
		To achieve rated accuracy, allow the instrument to settle for 20 minutes. When subjected to extreme temperatures, allow additional time for internal temperatures to stabilize.					
Ranges (Full scale)	:	±200mV ±2V ±20V					
		±400mV ±4V ±40V					
		±800mV ±8V ±80V					
Coupling	:	AC/DC					
Impedance	:	2 MOhm / 12 pF ± 1 %					
		1 MOhm / 20 pF ± 1 % when SafeGround enabled					
Maximum voltage	:	200 V (DC + AC peak , 10 KHz)					
Maximum Common Mode voltage	:	200 mV to 800 mV ranges : 2 V					
		2 V to 8 V ranges : 20 V					
		20 V to 80 V ranges : 200 V					
Common Mode Rejection Ratio	:	-47 dB					
Bandwidth	:	WS6 Diff-1000 WS6 Diff-500 WS6 Diff-200					
-3dB at 75 % of full scale input	:	250 MHZ 250MHz 250MHz					
Limit, selectable per channel	:	Off (250 MHz) Off (250 MHz) Off (250 MHz)					
		150 MHz 150 MHz 150 MHz					
		100 MHz 100 MHz 100 MHz					
		50 MHz 50 MHz 50 MHz					
AC coupling cut off frequency (-3dB)	:	±1.5 Hz					
SureConnect	:	Optionally available (option S)					
Maximum voltage on connection	n :	200 V (DC + AC peak < 10 KHz)					
Resistance measurement	:	Optionally available (option S)					
Ranges (Full scale)	:	1 kΩ 10 kΩ 100 kΩ 1 MΩ					
		2 kΩ 20 kΩ 200 kΩ 2 MΩ					
		5 kΩ 50 kΩ 500 kΩ					
Response time (to 95%)	:	< 10 µs					
SafeGround	:	Optionally available (option G)					
Maximum voltage on connectior	n :	200 V (DC + AC peak < 10 kHz)					
Maximum switch off current	:	500 mA					
Response time	:	< 100 ns					

♦ Scientech

WiFiScope WS6 Diff

Maximum sampling rate 8 bit	:	WS5 Diff-1000 WS	5 Diff-500	WS5 Diff-200
Measuring one channel	:	1 GSa/s	500 MSa/s	200 MSa/s
Measuring two channels	:	· .	200 MSa/s	100 MSa/s
Measuring Three or Four channels	:	200 MSa/s	100 MSa/s	50 MSa/s
12 bit	-	,	,	
Measuring one channel	:	500 MSa/s	200 MSa/s	100 MSa/s
Measuring two channels	:	200 MSa/s	100 MSa/s	0 MSa/s
Measuring Three or Four channels	:	100 MSa/s	50 MSa/s	20 MSa/s
14 bit	:	100 MSa/s	50 MSa/s	20 MSa/s
16 bit	:	6.25 MSa/s	3.125 MSa/s	1.25 MSa/s
Maximum streaming rate 1	:	WS6 Diff-1000	WS6 Diff-500	WS6 Diff-200
8 bit	:	200 MSa/s ²	100 MSa/s ²	40 MSa/s
measuring one channel measuring two channels	:		50 MSa/s ³	20 MSa/s
measuring three or four channels	· :	50 MSa/s ⁴	25 MSa/s ⁴	10 MSa/s
12 bit	•	50 10158/5	25 10150/5	
measuring one channel	:	100 MSa/s ³	50 MSa/s ³	20 MSa/s
measuring two channels	:	50 MSa/s ⁴	25 MSa/s⁴	10 MSa/s
measuring three or four channels	:	-	12.5 MSa/s ⁵	5 MSa/s
14 bit				
measuring one channel	:	100 MSa/s ³	50 MSa/s ³	20 MSa/s
measuring two channels	:	50 MSa/s ^₄	25 MSa/s ⁴	10 MSa/s
measuring three or four channels	:	25 MSa/s ⁵	12.5 MSa/s⁵	5 MSa/s
16 bit	:	6.25 MSa/s ⁶	3.125 MSa/s	1.25 MSa/s
Sampling clock source				
Internal	:	ТСХО		
Accuracy	:	± 0.0001 %		
Stability	:	± 1 ppm over 0°C t	o 55°C	
Time base aging	:	±1 ppm/year		
External	:	LVDS, on CMI conr	nectors	
Input frequency	:	10 MHz ± 1 %		
		16.369 MHz ± 1 %		
Memory	:	Standard model	XM option via USB	XM option via WiFi/LAN
8 bit resolution	:	per channel	per channel	per channel
Measuring one channel	:	1 MSa	256 MSa	64 MSa
Measuring two channels	:	512 KSa	128 MSa	32 MSa
Measuring three or four channels	:	256 KSa	64 MSa	16 MSa
12, 14, 16 bit resolution				
Measuring one channel	:	512 KSa	128 MSa	32 MSa
Measuring two channels	:	256 KSa	64 MSa	16 MSa
Measuring three or four channels	:	128 KSa	32 MSa	8 Msa

💖 Scientech

WiFiScope WS6 Diff

Trigger

er	
System	: Digital, 2 levels
Source	: CH1, CH2, CH3, CH4 OR, digital external
Trigger modes	: Rising edge, falling edge, any edge, inside window, outside window, enter window, exit window, pulse width
Level adjustment	: 0 to 100 % of full scale
Hysteresis adjustment	: 0 to 100 % of full scale
Resolution	: 0.006 % (14, 16 bits) / 0.025% (12 bits)
Pre trigger	: 0 to selected record length, 1 sample resolution
Post trigger	: 0 to selected record length, 1 sample resolution
Trigger hold-off	: 0 to 63 MSamples, 1 sample resolution
Trigger delay	: 0 to 8 GSamples, 1 sample resolution
Digital external trigger	
Input	: Extension connector pins 1 and 2
Range	: 0 to 2.5 V (TTL)
Coupling	: DC
Jitter	: ≤1 sample

Multi-instrument synchronization

Combining instruments is only available when all instruments are connected via USB.

When instruments are connected via LAN or WiFi, combining is not available.

:	Limited by number of available USB ports
:	0 ppm
:	2x, CMI 1, CMI 2
:	TP-C50H Coupling cable CMI
:	50 cm
	:

Probe calibration

Output	:	Extension connector pins 3 (signal) and 6 (ground)
Signal	:	Square wave
Level	:	-1 V to 1 V
Frequency	:	1 KHz

Interface

USB	: USB 3.0 High Speed (5 Gbit/s);
	(USB 2.0 HighSpeed compatible)
Network	: 1 Gbps
WiFi	: 802.11

Power Requirements

Power Consumption External power Internal battery Capacity

- From USB, external input or built-in battery :
- : $12 V_{DC} 2 A max$
- From power adapter :
- : Li-ion
- 7000 mAh, 3.7 V :

Physical

Instrument

Height	:	44 mm (1 <i>,</i> 7 inch)
Length	:	187 mm (6.7 inch)
Width	:	215 mm (5.2 inch)
Weight	:	791 g (27.9 ounce)
USB cord length	:	1.5 m (59 inch)

I/O connectors

Channel 1, 2, 3, 4	:	BNC
USB	:	USB 3.0 type B Super Speed socket
LAN	:	RJ45 socket
Extension connector	:	D-sub 9 pins female
Power	:	3.5 mm power socket
CMI connectors	:	2 x HDMI type C socket

System requirements

PC I/O connection

Operating system

RJ45 WiFi : Windows 10, 32 and 64 bits Linux (via own developed software using the LibTiePie SDK)

Environmental co	onditions
-------------------------	-----------

Operating
Ambient temperature
Relative humidity
Chausing

- Charging
 - Ambient temperature Relative humidity

Storage

- Ambient temperature **Relative humidity**
- : 20°C to 25°C within rated accuracy (10°C to 40°C without specifications) 10 % to 90 %, non condensing : : 0°C to 35°C 10 % to 90 %, non condensing :
- 0°C to 35°C :
- 5 % to 95 %, non condensing :

: USB 2.0, USB 3.0 or USB 3.1

Certification and Compliances

CE mark compliance	:	Yes
RoHS	:	Yes

Package contents

💔 Scientech

The WifiScope WS5 is delivered with:

Carry case

Instrument Measure leads

Differential attenuator Alligator clips, large Alligator clips, medium Alligator clips, small Accessories

Software Drivers Software Development Kit Manuals

- : Carry case Bb453
- : WiFiScope WS6 DiFF
- : 4 x Measure lead TP-C812B, Differential BNC -> 4 mm banana plug
- : 4 x Differential attenuator TP-DA10
- : Alligator Clip TP-AC80I Set, 8 large alligator clips
- : Alligator Clip TP-AC10I Set, 8 medium alligator clips
- : Alligator Clip TP-AC5 Set, 8 small alligator clips
- Ground compensation Cable TP-GCC150
 Handyscope / WiFiScope power supply
 USB3 cable, 1.5 m long
 network cable, 3 m long
 Probe compensation cable TP-DB9-BNC-30 (only with option SafeGround)
- : for Windows 10, via website
- : for Windows 10, via website
- : for Windows 10 and Linux, via website
- : instrument manual and software user's manuals color printed and digital, via website



Scientech Technologies Pvt. Ltd.

94, Electronic Complex, Pardesipura, Indore-452010, India. © +91-731-4211100, ⊠ info@scientech.bz, ☺ www.ScientechWorld.com, Helpline : +91 9755591500